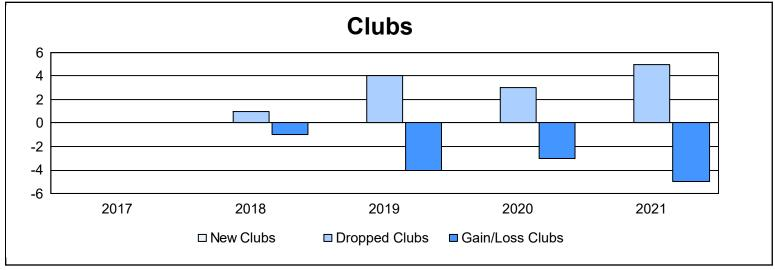
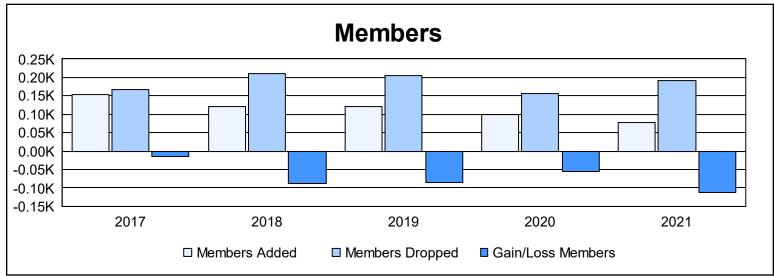
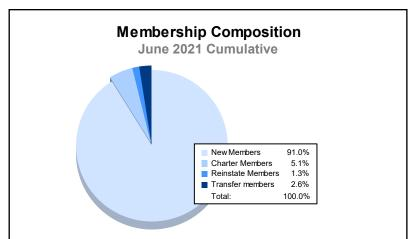
District 3 E

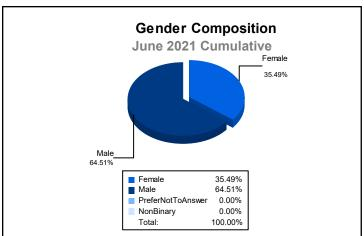
As of June 2021 Cumulative

Year	New Clubs	Dropped Clubs	Gain/ Loss Clubs	New Members	Charter Members	Reinstate Members	Transfer Members	Total Member Added	Total Members Dropped	Gain/ Loss Members
2016-2017	0	0	0	141	0	3	9	153	168	-15
2017-2018	0	1	-1	114	2	4	2	122	211	-89
2018-2019	0	4	-4	100	0	9	13	122	206	-84
2019-2020	0	3	-3	52	1	19	28	100	155	-55
2020-2021	0	5	-5	71	4	1	2	78	191	-113
Average	0	3	-3	96	1	7	11	115	186	-71









MBR0065 Page 2 of 2 11/15/2021 2:32:57AM